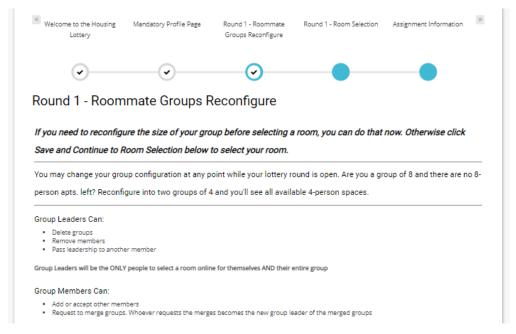
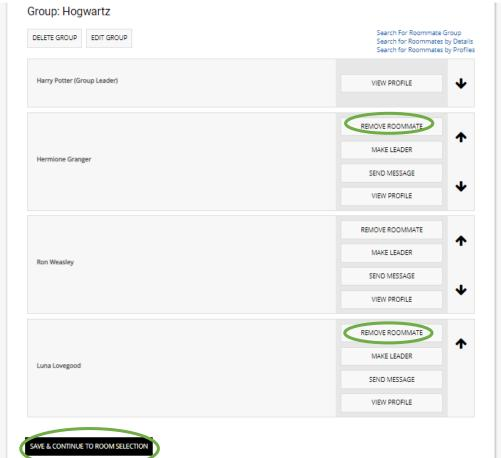
Example of Group of 4 splitting into two groups of 2

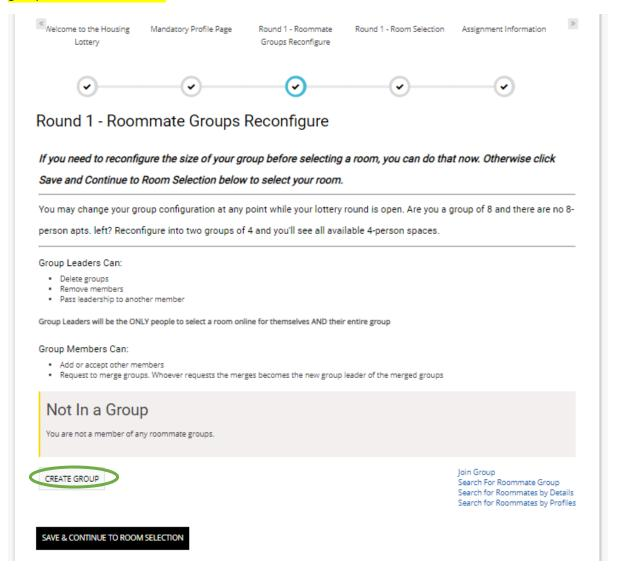
Step 1) Remove 2 roommates





Step 2) Now when Harry continues he will see availability for his new group size of 2

Step 3) As Harry is selecting a space for him and Ron, Hermione gets started on making a new roommate group for herself and Luna



Roommate Group Details Please keep in mind that everyone in this process and on the Residential Life Office staff will be able to see the names of your groups. If you would like to be a roommate group of one: · You MUST have a group to be considered in the lottery Name your group Click Save Group If you have multiple people in a group, please keep in mind that: · Each person must create an application to be searchable . Any group member can add or accept other members and request to merge groups. Whoever requests the merges becomes the new group leader of the merged groups . Group leaders can delete groups, remove members, and pass leadership to another member All groups will be locked on DATE AND TIME. You may log back in anytime before that to make changes. Group Name: Hogwartz 2.0 Desired Group Size: Let other people search for this group? (click the check box to choose yes): GO BACK SAVE GROUP

Step 4) Now that she has a roommate group, Hermione can add Luna

Round 1 - Roommate Groups Reconfigure

If you need to reconfigure the size of your group before selecting a room, you can do that now. Otherwise click Save and Continue to Room Selection below to select your room.

You may change your group configuration at any point while your lottery round is open. Are you a group of 8 and there are no 8-person apts. left? Reconfigure into two groups of 4 and you'll see all available 4-person spaces.

Group Leaders Can:

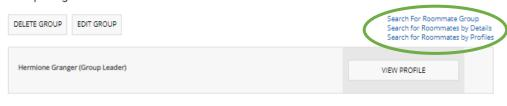
- Delete groups
- Remove members
- Pass leadership to another member

Group Leaders will be the ONLY people to select a room online for themselves AND their entire group

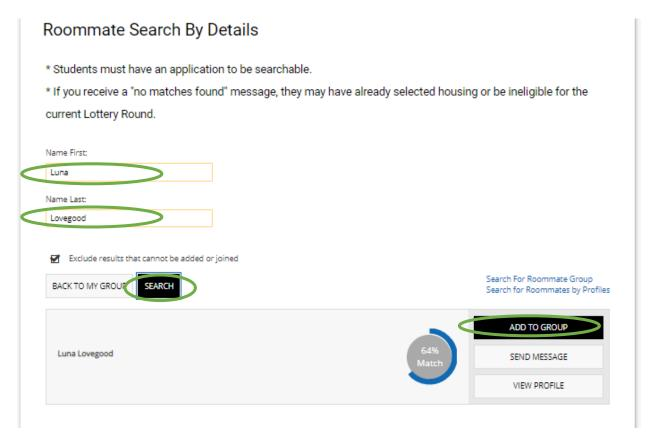
Group Members Can:

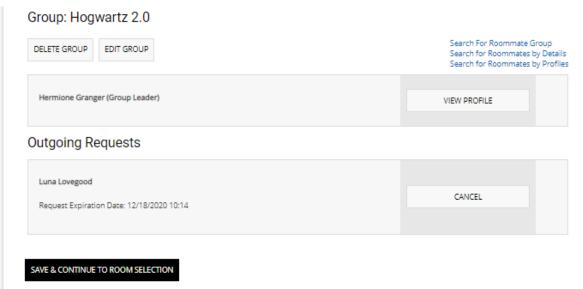
- Add or accept other members
- Request to merge groups. Whoever requests the merges becomes the new group leader of the merged groups

Group: Hogwartz 2.0

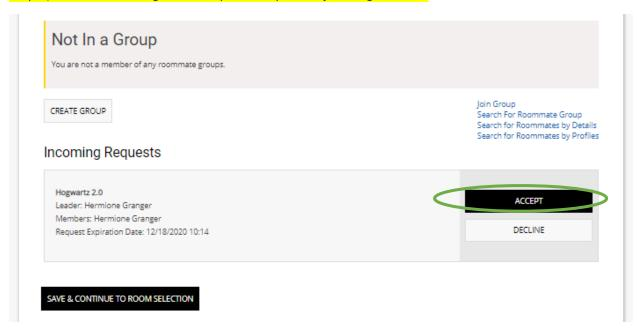


SAVE & CONTINUE TO ROOM SELECTION

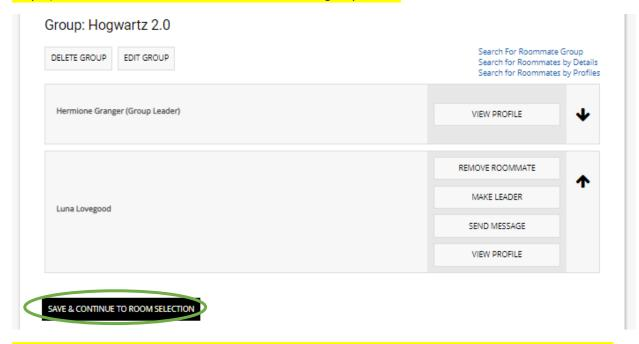




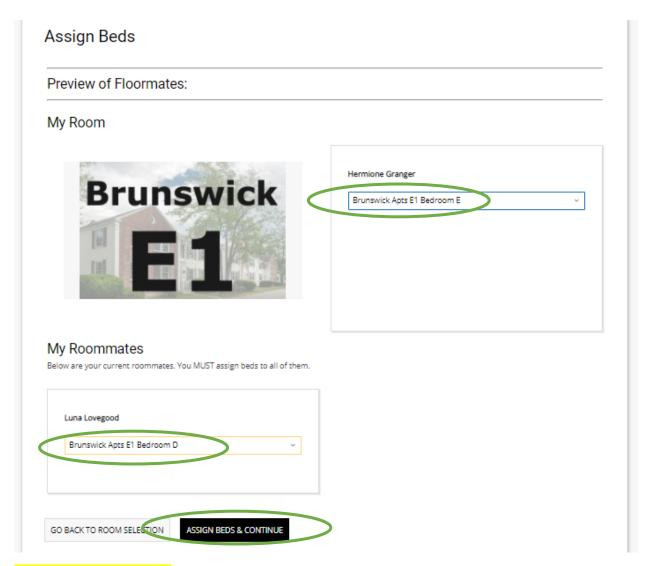
Step 5) Luna needs to log in to accept the request to join Hogwartz 2.0



Step 6) Now Hermione can continue to select as the group leader



Step 7) Hermione and Luna talked to Harry and Ron while they were picking their assignment so they could all still live in the same building. Harry and Ron picked Brunswick E2 so Hermione is going to look for availability in Brunswick Apt E.



Yay! There was availability

Finalize Your Housing Selection

Your Housing is NOT Yet Confirmed

Below is the housing information you have selected.

Please check over the information and make sure everything is correct. To confirm your housing selection for next year, sign with your Bowdoin ID number (BID) below and click "Confirm My Housing!" as this will complete your housing selection.

Brunswick E1 Bedroom D, 1st floor, Brunswick Apts

1. Brunswick Apts E1 Bedroom D: Luna Lovegood

Brunswick E1 Bedroom E, 1st floor, Brunswick Apts

1. Brunswick Apts E1 Bedroom E: Hermione Granger

GO BACK TO ROOM SELECTION CONFIRM MY HOUSING!

All done!

Assignment Information

Booking Summary - Spring 2021

Building: Brunswick Apts

Room: Brunswick Apts E1 Bedroom E Room Type: 2-Person Apartment

My Future Move In Date: 2/6/2021 My Future Move Out Date: 5/22/2021

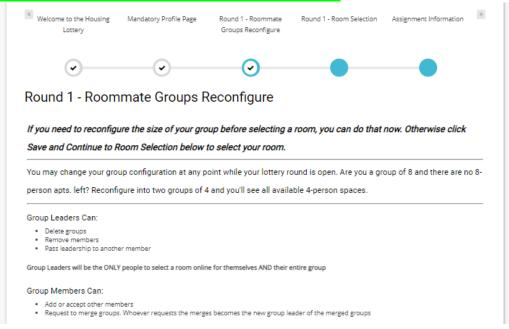
My Roommate Info:

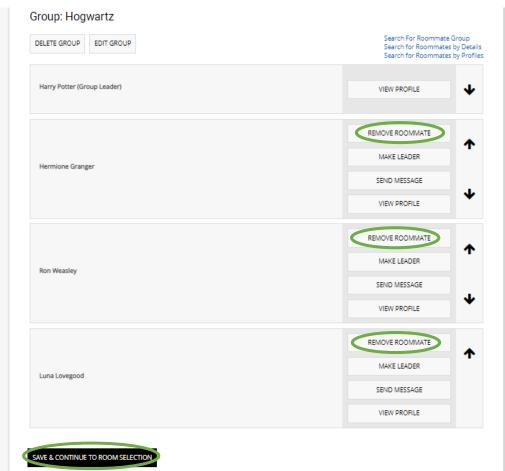
1. Luna .Lovegood - Brunswick Apt - Brk-E1-1

DONE WITH THIS!

Example of Group of 4 splitting into individual groups

What about if the group decided they all wanted to get singles and live with friends in Osher instead? Step 1) The group leader needs to remove all roommates





Step 2) Ron, Hermione, and Luna all need to log in and create their own roommate groups. See 1 example below

Round 1 - Roommate Groups Reconfigure

If you need to reconfigure the size of your group before selecting a room, you can do that now. Otherwise click Save and Continue to Room Selection below to select your room.

You may change your group configuration at any point while your lottery round is open. Are you a group of 8 and there are no 8person apts. left? Reconfigure into two groups of 4 and you'll see all available 4-person spaces.

Group Leaders Can:

- Delete groups
- Pass leadership to another member

Group Leaders will be the ONLY people to select a room online for themselves AND their entire group

Group Members Can:

- · Add or accept other members
- Request to merge groups. Whoever requests the merges becomes the new group leader of the merged groups

Not In a Group

You are not a member of any roommate groups.



Search For Roommate Group Search for Roommates by Details Search for Roommates by Profiles

Roommate Group Details

Please keep in mind that everyone in this process and on the Residential Life Office staff will be able to see the names of your groups.

If you would like to be a roommate group of one:

- You MUST have a group to be considered in the lottery
- Name your group
- Click Save Group

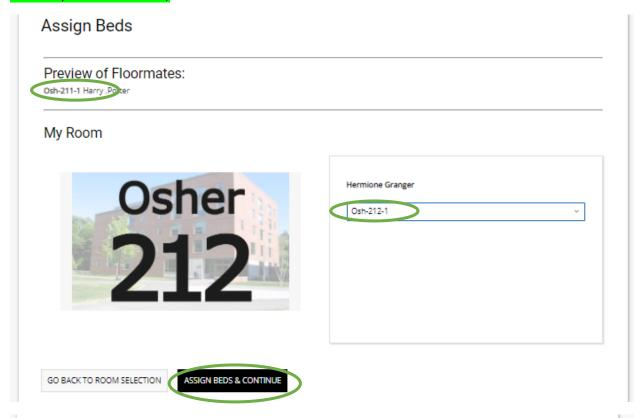
If you have multiple people in a group, please keep in mind that:

- · Each person must create an application to be searchable
- Any group member can add or accept other members and request to merge groups. Whoever requests the merges becomes the new group leader of the merged groups
- Group leaders can delete groups, remove members, and pass leadership to another member

All groups will be locked on DATE AND TIME. You may log back in anytime before that to make changes.

Group Name:		
Hogwartz 3.0		
Desired Group Size:		
1 *		
Let other people search for this group? (click the c	heck box to cho	ose yes):
GO BACK SAVE GROUP		

Step 3) Selecting rooms: While they are making their groups, Harry lets everyone know that he selected Osher 211 since the whole floor is still open. Hermione finishes first and selects Osher 212 (note she can see Harry is her floormate)



Finalize Your Housing Selection

Your Housing is NOT Yet Confirmed Below is the housing information you have selected.

Please check over the information and make sure everything is correct. To confirm your housing selection for next year, sign with your Bowdoin ID number (BID) below and click "Confirm My Housing!" as this will complete your housing selection.

Osher Bedroom 212, 212 Osher Hall, Osher Hall

1. Osh-212-1: Hermione Granger

GO BACK TO ROOM SELECTION CONFIRM MY HOUSING!

After confirming Hermione is all done!

Assignment Information

Booking Summary - Spring 2021

Building: Osher Hall Room: Osh-212-1

Room Type: 1-Person Room

My Future Move In Date: 2/6/2021 My Future Move Out Date: 5/22/2021

My Roommate Info:

DONE WITH THIS!

Ron and Luna follow the same process and choose Osher 213 and 214. Yay the plan worked and the group all got singles near each other!

Assign Beds

Preview of Floormates:

Osh-211-1 Harry .Potter Osh-212-1 Hermione .Granger

My Room





GO BACK TO ROOM SELECTION

ASSIGN BEDS & CONTINUE

Assign Beds

Preview of Floormates:

Osh-211-1 Harry .Potter Osh-212-1 Hermione .Granger Osh-213-1 Ron .Weasley

My Room





GO BACK TO ROOM SELECTION

ASSIGN BEDS & CONTINUE